

22-23 Climate Survey for Students

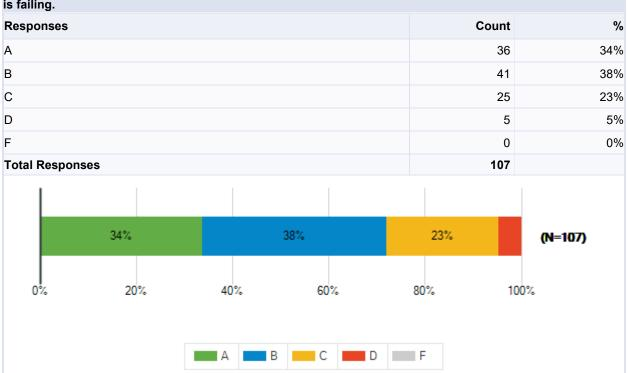
Survey Results

Culver Elementary

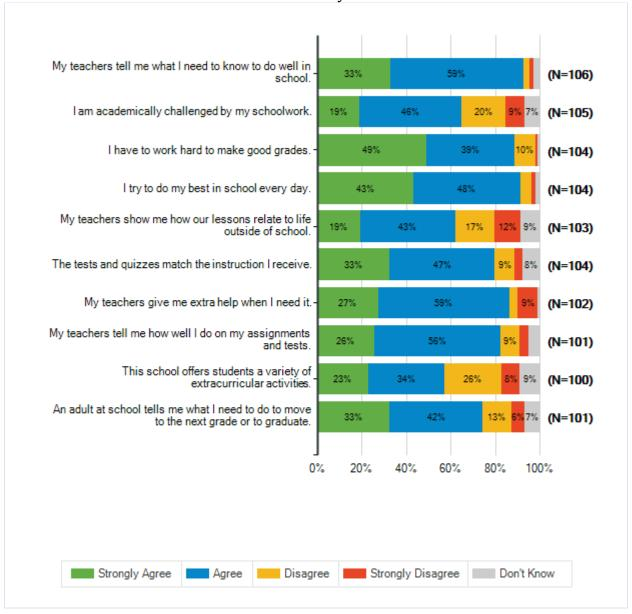
Lamar Consolidated ISD February 1 - March 21, 2023



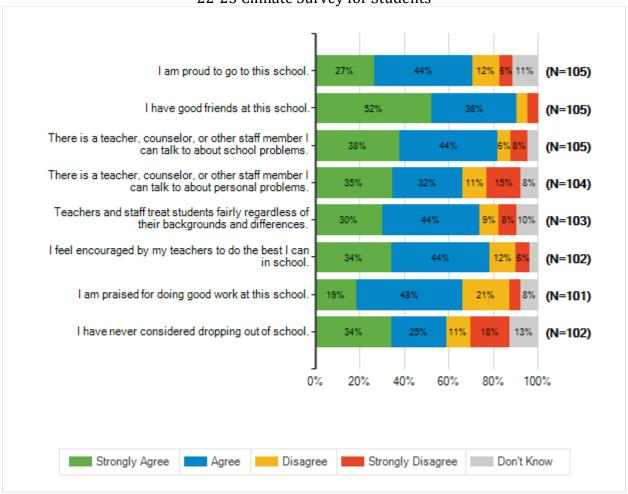
Students receive grades of A, B, C, D or F to report the quality of their work. What grade would you give the overall quality of the education at your school? On this scale, A represents outstanding, C is average and F is failing.



&r	bsp						
Нс	w strongly do you agree or d	lisagree wit	h each of th	e following sta	atements?		
		Strongly Agree	Agree	Disagree	Strongly Disagree	Don't Know	Total Responses
	My teachers tell me what I	35	63	3	2	3	
(a)	need to know to do well in school.	33%	59%	3%	2%	3%	106
	I am academically challenged	20	48	21	9	7	
(b)	by my schoolwork.	19%	46%	20%	9%	7%	105
	I have to work hard to make	51	41	10	1	1	
(c)	good grades.	49%	39%	10%	1%	1%	104
	I tru to do mu boot in cobool	45	50	5	2	2	
(d)	I try to do my best in school every day.	43%	48%	5%	2%	2%	104
	My teachers show me how	20	44	18	12	9	
(e)	our lessons relate to life outside of school.	19%	43%	17%	12%	9%	103
	The tests and quizzes match	34	49	9	4	8	
(f)	the instruction I receive.	33%	47%	9%	4%	8%	104
	My to a hore give me eytre	28	60	4	9	1	
(g)	My teachers give me extra help when I need it.	27%	59%	4%	9%	1%	102
	My teachers tell me how well	26	57	9	4	5	
(h)	I do on my assignments and tests.	26%	56%	9%	4%	5%	101
	This school offers students a	23	34	26	8	9	
(i)	variety of extracurricular activities.	23%	34%	26%	8%	9%	100
	An adult at school tells me	33	42	13	6	7	
(j)	what I need to do to move to the next grade or to graduate.	33%	42%	13%	6%	7%	101



&r	ıbsp						
Но	ow strongly do you agree or d	lisagree wit	h each of th	e following sta	atements?		
		Strongly Agree	Agree	Disagree	Strongly Disagree	Don't Know	Total Responses
	I am proud to go to this	28	46	13	6	12	
(a)	school.	27%	44%	12%	6%	11%	105
	I have good friends at this	55	40	5	5	0	
(b)	school.	52%	38%	5%	5%	0%	105
	There is a teacher, counselor,	40	46	6	8	5	
(c)	or other staff member I can talk to about school problems.	38%	44%	6%	8%	5%	105
,	There is a teacher, counselor, or other staff member I can	36	33	11	16	8	
(d)	talk to about personal problems.	35%	32%	11%	15%	8%	104
	Teachers and staff treat students fairly regardless of	31	45	9	8	10	
(e)	their backgrounds and differences.	30%	44%	9%	8%	10%	103
	I feel encouraged by my	35	45	12	6	4	
(f)	teachers to do the best I can in school.	34%	44%	12%	6%	4%	102
	Lam praised for doing good	19	48	21	5	8	
(g)	I am praised for doing good work at this school.	19%	48%	21%	5%	8%	101
	I have never considered	35	25	11	18	13	
(h)	dropping out of school.	34%	25%	11%	18%	13%	102

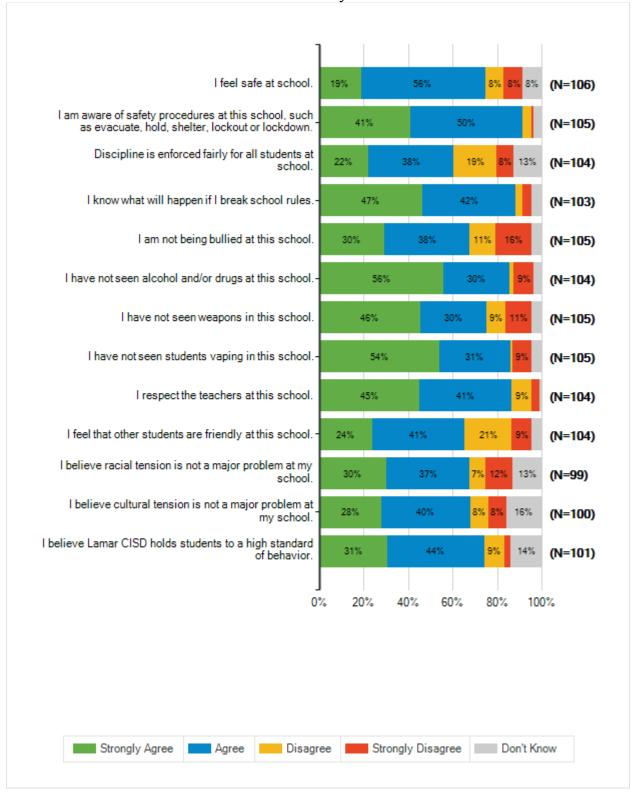


	bsp			6.11.			
HC	w strongly do you agree or d	lisagree wit Strongly Agree	Agree	following sta Disagree	atements? Strongly Disagree	Don't Know	Total Response
	I receive support that	21	46	15	4	19	
a)	addresses my individual needs.	20%	44%	14%	4%	18%	105
	I receive the support I need to	38	49	10	4	6	
b)	prepare for the next grade level/life after high school.	36%	46%	9%	4%	6%	107
	My tagahar(a) ia/ara ayailahla	22	60	12	5	7	
c)	My teacher(s) is/are available when needed.	21%	57%	11%	5%	7%	106
		26	35	21	13	9	
d)	I adapt to changes easily.	25%	34%	20%	13%	9%	104
		12	33	24	23	12	
e)	I handle frustrations well.	12%	32%	23%	22%	12%	104
	I can complete all my	19	46	20	9	9	
f)	assignments in a timely manner.	18%	45%	19%	9%	9%	103
	I receive support that addres			20%			(N=105)
		evel/life after l		36%	46%	9% 6% ((N=107)
	My teacher(s) is/ard	e available wl	hen needed	21%	57%	11% 7% ((N=106)
	I	adapt to char	nges easily	25%	34% 201	% 13% 9% ((N=104)
		l handle frusti	rations well 1.	2% 32%	23%	22% 12% (N=104)
	I can complete all my assignment	ments in a tim	ely manner	18%	45% 1	9% 9% 9% ((N=103)
			0%	20% 4	10% 60%	80% 100%	,
	Strongly Agree	Agree	Disagree		gly Disagree	Don't Knov	

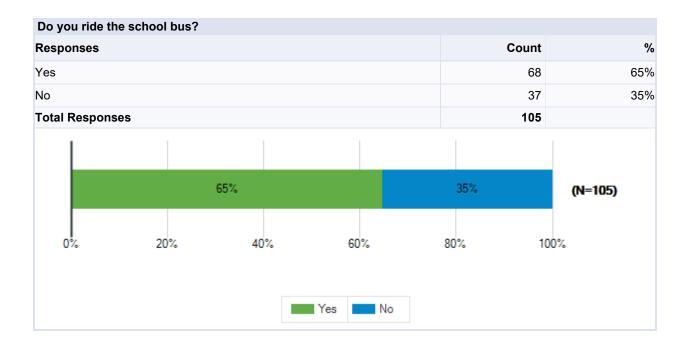
&r	nbsp						
Нс	ow strongly do you agree or d	lisagree with	each of the	following sta	tements?		
		Strongly Agree	Agree	Disagree	Strongly Disagree	Don't Know	Total Responses
	A principal, teacher, guidance counselor, or college &	0	0	0	0	0	
(a)	career facilitator has given me advice on how to apply for scholarships.	0%	0%	0%	0%	0%	0
	A principal, teacher, guidance counselor, or college & career facilitator has given	0	0	0	0	0	
(b)		0%	0%	0%	0%	0%	0
	A principal, teacher, guidance counselor, or college &	0	0	0	0	0	
(c)	career facilitator has explored post-high school career and education paths with me.	0%	0%	0%	0%	0%	0
	TI	here were n	o response	es to this qu	estion.		

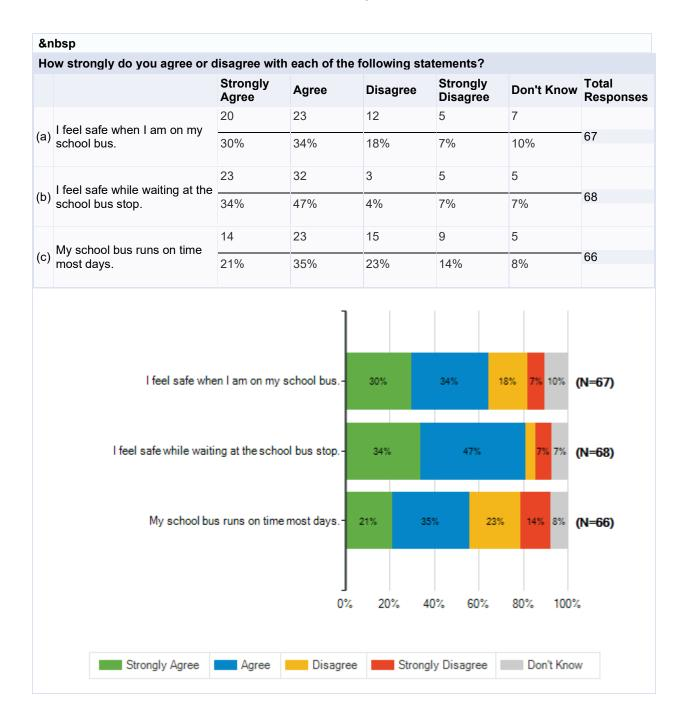
		Strongly Agree	Agree	Disagree	Strongly Disagree	Don't Know	Total Responses
	My paranta/guardiana aak ma	62	36	4	4	0	
a)	My parents/guardians ask me about my day at school.	58%	34%	4%	4%	0%	106
	My parents/guardians	25	49	16	10	6	
	participate in school activities with me.	24%	46%	15%	9%	6%	106
	My parents/guardians	33	42	9	4	17	
	communicate with my teachers about how I am doing in school.	31%	40%	9%	4%	16%	105
	My parents/guardians or other family members help	55	39	3	6	2	
(b	other family members help me with my homework if I ask.	52%	37%	3%	6%	2%	105
	My parents/guardians ask me	e about my da	ay at school.	58%		34%	N=106)
	My parents/quardians ask m	e about my d	av at school	50%		24%	N_106\
				58%			(N=106)
	My parents/guardians ask me My parents/guardians parti			58% 24%	46%		(N=106) (N=106)
	My parents/guardians parti	cipate in scho	ool activities with me.			15% 9% 6% (
	My parents/guardians partion My parents/guardians commabout i	cipate in scho unicate with how I am doir	ool activities with me. my teachers ng in school. pers help me	24%	46% 40%	15% 9% 6% (N=106)
	My parents/guardians partion My parents/guardians commabout i	cipate in scho unicate with how I am doir family memb	ool activities with me. my teachers ng in school. pers help me	24% 31%	46% 40%	15% 9% 6% ((N=106) (N=105)
	My parents/guardians partion My parents/guardians commabout i	cipate in scho unicate with how I am doir family memb	ool activities with me. my teachers ng in school. pers help me	24% 31% 52%	46% 40%	15% 9% 6% ((N=106) (N=105) (N=105)

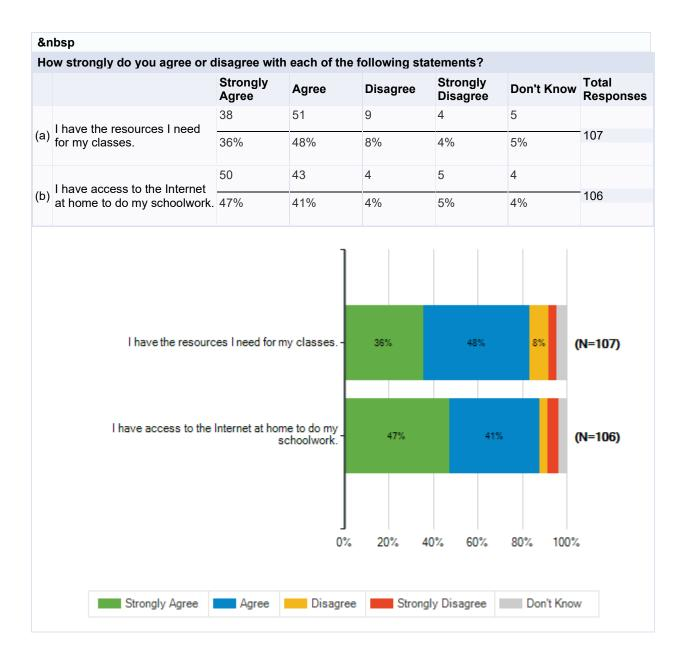
	bsp		hh -f4h	a fallavina ata	-1		
но	w strongly do you agree or di	Strongly Agree	Agree	Disagree	Strongly Disagree	Don't Know	Total Responses
		20	59	9	9	9	-
(a)	I feel safe at school.	19%	56%	8%	8%	8%	106
	I am aware of safety procedures at this school,	43	53	4	1	4	
(b)	such as evacuate, hold, shelter, lockout or lockdown.	41%	50%	4%	1%	4%	105
		23	40	20	8	13	
(c)	Discipline is enforced fairly for all students at school.	22%	38%	19%	8%	13%	104
	I leave what will be a second if I	48	43	3	4	5	
(d)	I know what will happen if I break school rules.	47%	42%	3%	4%	5%	103
	I am not being bullied at this	31	40	12	17	5	
(e)	school.	30%	38%	11%	16%	5%	105
	I have not seen alcohol	58	31	2	9	4	
(f)	and/or drugs at this school.	56%	30%	2%	9%	4%	104
	I have not seen weapons in	48	31	9	12	5	
(g)	this school.	46%	30%	9%	11%	5%	105
	I have not seen students	57	33	1	9	5	
(h)	vaping in this school.	54%	31%	1%	9%	5%	105
	I respect the teachers at this	47	43	9	4	1	
(i)	school.	45%	41%	9%	4%	1%	104
		25	43	22	9	5	
(j)	I feel that other students are friendly at this school.	24%	41%	21%	9%	5%	104
	I believe racial tension is not	30	37	7	12	13	
(k)	a major problem at my school.	30%	37%	7%	12%	13%	99
	I believe cultural tension is	28	40	8	8	16	
(I)	not a major problem at my school.	28%	40%	8%	8%	16%	100
	I believe Lamar CISD holds	31	44	9	3	14	
(m)	students to a high standard of behavior.	31%	44%	9%	3%	14%	101

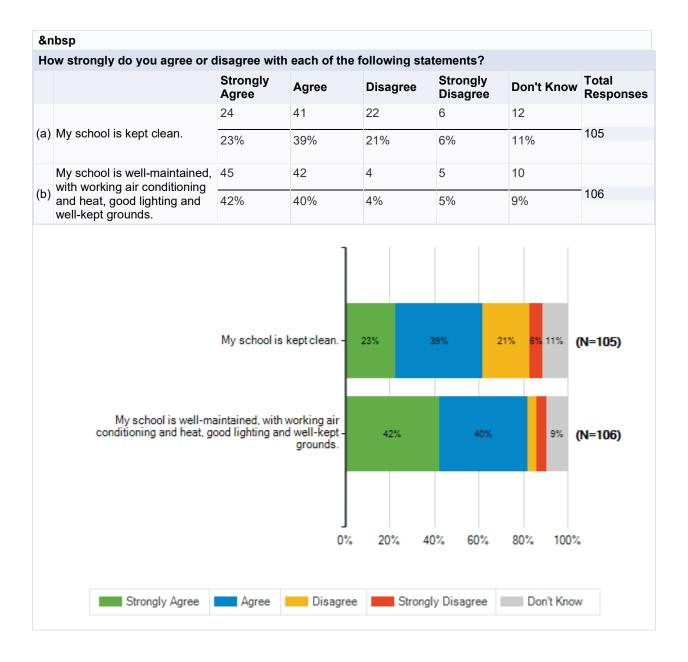


	w strongly do you agree or d llying	iisagree witi					
		Strongly Agree	Agree	Disagree	Strongly Disagree	Don't Know	Total Responses
	If I tell a teacher or other adult that someone is bullying me,	38	40	10	7	9	
a)	that someone is builying the, that person will do something to help.	37%	38%	10%	7%	9%	104
	Students here make it clear	14	32	24	19	15	
b)	that bullying is not tolerated.	13%	31%	23%	18%	14%	104
	Taaahara hara maka it alaar	50	39	4	5	4	
c)	Teachers here make it clear that bullying is not tolerated.	49%	38%	4%	5%	4%	102
	If I tell a teacher or oth bullying me, that person v			37%	38%	10% 7% 9% (N=104)
		will do someth	ling to help.	37% 13% 31%	23%		N=104) N=104)
	bullying me, that person v	will do someth	lying to help. The lying is not tolerated.			18% 14% (
	bullying me, that person v Students here make it	will do someth	lying is not tolerated.	13% 31% 49%	23%	18% 14% (N=104)
	bullying me, that person v Students here make it	will do someth	lying is not tolerated.	13% 31% 49%	23%	18% 14% (N=104) N=102)



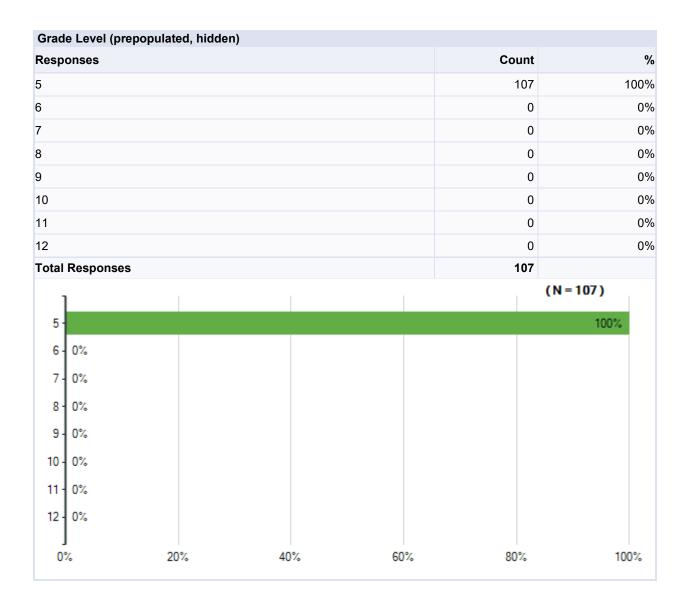


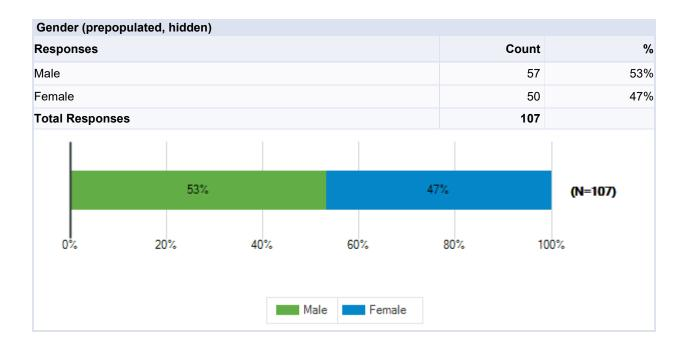


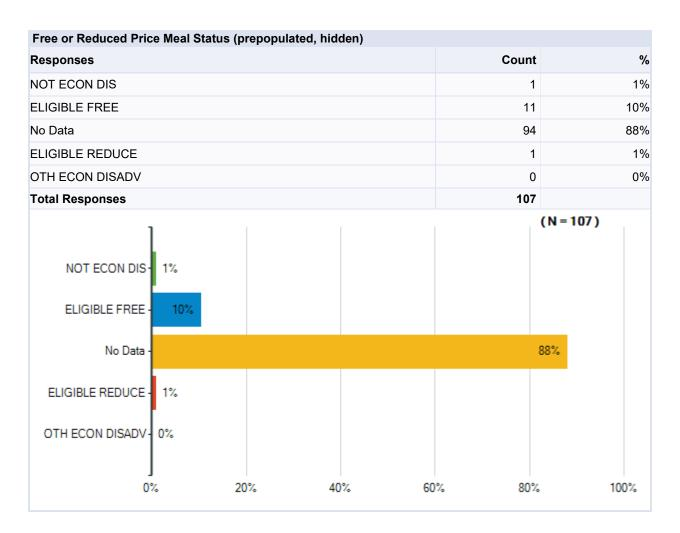


Overall Perceptions of Equity Thinking about Lamar CISD, how strongly do you agree or disagree with each of the following statements? Strongly Strongly **Total** Agree Disagree **Don't Know** Agree Disagree Responses 36 42 3 3 20 All students have equitable 104 (a) access and opportunity to 35% 3% 40% 3% 19% succeed. 26 31 6 4 38 The district distributes (b) resources equitably to all 105 25% 30% 6% 4% 36% schools in the district. The campus equitably 26 37 3 2 35 represents students and (c) families of diverse 103 25% 36% 3% 2% 34% backgrounds. 24 28 2 3 49 (d) Curriculum materials are culturally diverse. 106 23% 26% 2% 3% 46% All students have equitable access and opportunity to 35% 40% 19% (N=104)succeed. The district distributes resources equitably to all 25% 36% (N=105)schools in the district. The campus equitably represents students and families 25% 36% 34% (N=103)of diverse backgrounds. Curriculum materials are culturally diverse. -23% 26% 46% (N=106)0% 20% 40% 60% 80% 100% Strongly Agree Strongly Disagree Don't Know Agree Disagree

Culture and Climate Thinking about your school, how strongly do you agree or disagree with each of the following statements? Strongly Strongly Total Agree Disagree **Don't Know** Agree Disagree Responses 47 37 0 4 19 School leaders and staff at (a) my school are welcoming to 107 44% 0% 35% 4% 18% families of all cultures. School leaders and staff at 43 3 21 35 4 my school are welcoming to 106 families of all economic 33% 41% 4% 3% 20% backgrounds. School leaders and staff at 48 41 1 1 15 my school are welcoming to (c) families of all 106 45% 39% 1% 1% 14% races/ethnicities. 43 40 1 19 1 School leaders and staff at (d) my school are welcoming to 104 41% 38% 1% 1% 18% families of all religions. School leaders and staff at 52 37 3 1 12 my school are welcoming to 105 families who speak 50% 35% 3% 1% 11% languages other than English. School leaders and staff at my school are welcoming to 44% 35% 18% (N=107)families of all cultures. School leaders and staff at my school are welcoming to 33% 20% (N=106)families of all economic backgrounds. School leaders and staff at my school are welcoming to 45% 39% 14% (N=106)families of all races/ethnicities. School leaders and staff at my school are welcoming to 41% 18% 38% (N=104)families of all religions. School leaders and staff at my school are welcoming to 50% 35% (N=105)families who speak languages other than English. 0% 20% 40% 60% 80% 100% Strongly Agree Agree Disagree Strongly Disagree



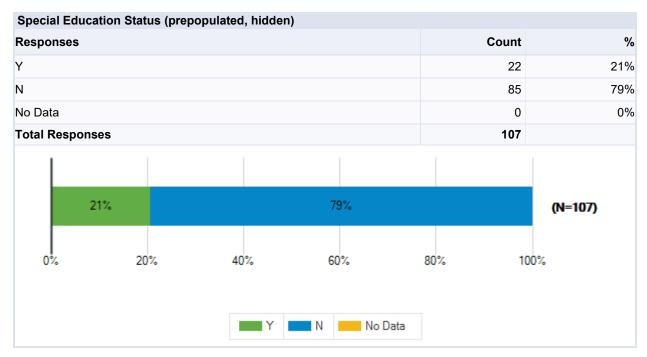


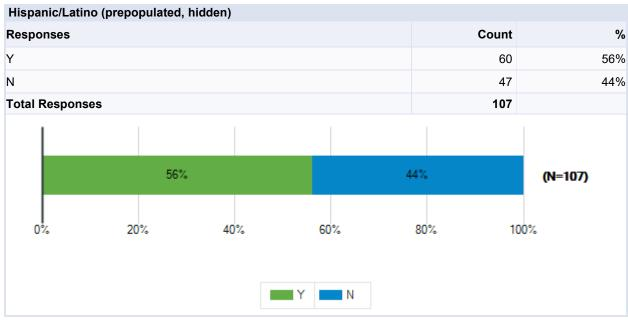


Language Spoken at Home(prepopulated, hidden)	2	0/
Responses	Count	%
AFRIKAANS	0	0%
AKAN	0	0%
ALBANIAN, TOSK	0	0%
AMHARIC	0	0%
ARABIC	1	1%
BALINESE	0	0%
BENGALI	0	0%
BOSNIAN	0	0%
BURMESE	0	0%
CAMBODIAN	0	0%
CANTONESE	0	0%
CEBUANO	0	0%
CHAOCHOW/TEOCHIU	0	0%
CHINESE	0	0%
CROATIAN	0	0%
CROW	0	0%
CZECH	0	0%
EFIK	0	0%
ENGLISH	79	74%
ESKIMO	0	0%
ESTONIAN	0	0%
ETHIOPIC	0	0%
EWE	0	0%
FARSI	0	0%
FINNISH	0	0%
FRENCH	0	0%
FUKIEN/HOKKIEN	0	0%
GERMAN	0	0%
GUJARATI	0	0%
HAINANESE	0	0%
HAITIAN-CREOLE	0	0%
HAKKA	0	0%
HAUSA	0	0%
HEBREW	0	0%
HINDI	1	1%
HUNGARIAN	0	0%
IBO/IGBO	0	0%

22 23 diffiate but vey for beaucites		
INDONESIAN	0	0%
ITALIAN	0	0%
JAPANESE	0	0%
KACHE	0	0%
KONKANI	0	0%
KOREAN	0	0%
KRIO	0	0%
KURDISH	0	0%
LAOTIAN	0	0%
LINGALA	0	0%
LITHUANIAN	0	0%
LUGANDA	0	0%
MALAY	0	0%
MALAYALAM	0	0%
MANDARIN	0	0%
MANDE	0	0%
MARATHI	0	0%
NATIVE AMERICAN LANGUAGES	0	0%
NEPALI	0	0%
NORWEGIAN	0	0%
No Data	1	1%
ORIYA	0	0%
OTHER LANGUAGES	0	0%
PANJABI	0	0%
PASHTO	0	0%
PILIPINO	0	0%
POLISH	0	0%
PORTUGUESE	1	1%
RUSSIAN	0	0%
SAMOAN	0	0%
SERBIAN	0	0%
SHANGHAI	0	0%
SHONA	0	0%
SIKKIMESE	0	0%
SINDHI	0	0%
SINHALESE	0	0%
SOMALI	0	0%
SOTHO	0	0%
SPANISH	23	21%
SWAHILI	0	0%
SWEDISH	0	0%

TAIWANESE/FORMOSAN/MIN NAN	0	0%
TAMIL	0	0%
TELUGU	0	0%
THAI	0	0%
TIBETAN	0	0%
TIGRINYA	0	0%
TIWA	0	0%
TURKISH	0	0%
UKRAINIAN	0	0%
URDU	0	0%
VIETNAMESE	0	0%
YORUBA	1	1%
Total Responses	107	





White Asian Asian American Indian or Alaskan Native Black or African American Native Hawaiian or Other Pacific Islander Total Responses (N = 1) White Asian 2	619 29 19 369 19
American Indian or Alaskan Native Black or African American Native Hawaiian or Other Pacific Islander Total Responses (N = 1) White	19 369 19
Black or African American Native Hawaiian or Other Pacific Islander Total Responses (N = 1) White	369 19
Native Hawaiian or Other Pacific Islander Total Responses (N = 1) White	19
Total Responses 107 (N = 1) White	
White 61%	107)
White - 61%	107)
American Indian or Alaskan Native - 1% Black or African American - 36% Native Hawaiian or Other Pacific Islander - 1%	

